WordPress Website Design Guide

www.LiftOffDesignStudio.com


LIFT-OFF DESIGN STUDIO

Introduction to WordPress



Welcome to WordPress, a powerful content management system designed with you in mind. Known for its user-friendly interface, WordPress simplifies the website creation process, making it accessible to users with various levels of technical knowledge. Our focus on simplicity empowers you to efficiently build and manage your website, eliminating the need for extensive coding or technical expertise.

Website Planning



Building a successful online presence starts with effective website planning. Define your website's purpose and identify your target audience. By exploring overarching goals and understanding user expectations, you can establish a solid foundation for your online venture. Prioritize key pages collaboratively, creating a cohesive website architecture that ensures a seamless and satisfying user experience.

Choosing Themes and Plugins



Crafting a captivating online identity begins with selecting themes that resonate with your brand. Themes dictate your website's look and feel, influencing how visitors perceive your brand. As we delve into plugins, discover their essential role in enhancing functionality and optimizing performance. However, our guidance emphasizes the importance of thoughtful plugin selection to avoid unnecessary complexity, ensuring your website remains streamlined and efficient.

Customization and Branding




Maintaining brand consistency is key to a strong online presence. Learn how to customize themes, aligning them with your brand's colors, aesthetics, and values. We'll explore the significance of logos in branding and guide you in seamlessly incorporating them into your website design. This not only reinforces brand recognition but also contributes to a polished and professional appearance across your entire site.

Layout and Navigation

Crafting a compelling user experience starts with a clear and intuitive navigation structure. Your website's layout serves as the roadmap for visitors, guiding them through your content seamlessly. We'll delve into the intricacies of user-friendly layouts tailored to different pages, emphasizing strategic design choices that enhance user engagement. By optimizing the arrangement and presentation of your content, we aim to provide your audience with a smooth and intuitive journey through your website.

Responsive Design



In a digital landscape characterized by diverse devices, ensuring your website's appeal and functionality across various platforms is crucial. Our insights into responsive design will empower you to create a website that not only looks impressive but also operates seamlessly on desktops, tablets, and smartphones. Explore the principles of optimizing for mobile responsiveness, recognizing the significance of catering to users on different devices for a truly inclusive online experience.

User Experience (UX)




User satisfaction is at the core of a successful website. This section delves into the intricacies of user experience (UX), focusing on creating seamless interactions. Gain practical insights into designing user-friendly forms and compelling calls-to-action that resonate with your audience. Explore best practices that go beyond aesthetics, fostering a positive and engaging environment that encourages users to explore your website thoroughly.

Optimizing for SEO



Unlock the power of search engine optimization (SEO) to elevate your website's visibility and attract organic traffic. This comprehensive exploration covers the essentials of crafting SEO-friendly content, emphasizing the importance of metadata and keyword optimization. We'll introduce you to SEO plugins, powerful tools that can enhance your website's performance on search engines, ensuring that your content reaches your target audience effectively. Embrace these strategies to not only build a visually appealing website but also to establish a strong online presence that resonates with both users and search engines alike.

Types of website layouts, including:



- Fixed Layout: Has a static width and doesn't change with the browser window.
- Fluid or Liquid Layout: Adjusts the width based on the user's screen resolution.
- Responsive Layout: Adapts to different screen sizes, providing optimal viewing on various devices.
- Single-Page Layout: All content is on one page, with navigation linking to different sections.
- Grid-Based Layout: Utilizes a grid system for organizing and aligning elements.
- Parallax Scrolling Layout: Creates a 3D effect as background and foreground elements move at different speeds.
- Card Layout: Organizes content into separate, distinct cards or containers.
- Full-Screen Layout: Fills the entire screen with content, often used for impactful visuals.
- Minimalist Layout: Emphasizes simplicity, using minimal elements and white space.

Each type has its own advantages depending on the website's goals and content.

In closing, I invite you to embark on your website creation journey with confidence and enthusiasm. WordPress, with its user-friendly design, is your canvas for building a powerful online presence. From effective planning to crafting a captivating identity, customizing themes, ensuring seamless navigation, and optimizing for SEO, each step is a strategic move toward a polished and professional website. Remember, this guide is tailored to empower you in creating a website that not only reflects your brand but also resonates with your audience. If you have any questions or need further assistance, feel free to reach out. Best of luck in building a compelling online space that stands out and thrives in the digital landscape.